NEW HAMPSHIRE RESPONSE GUIDE DISCOVERY PHASE PRESENTATION

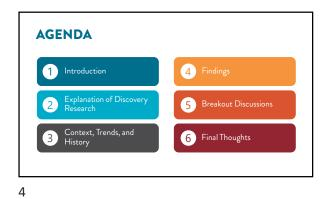


2

1

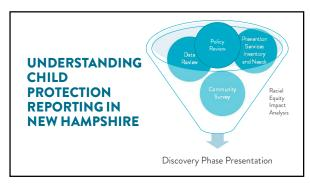


We partner with systems professionals and communities to get to the root of their biggest challenges, and we give them the tools and knowledge to achieve better outcomes for everyone involved. Because when we join forces with those who work in our systems and the people they serve, we make our systems-and our society—more equitable from the inside out.











INTRODUCTION: CONTEXT FOR MANDATED REPORTING

7

UNDERSTANDING THE CONTEXT OF MANDATED REPORTING

- Universal vs. mandated reporting
- Nationally, professionals make about 67% of all reports.
- The largest proportion of reports come from 1) school personnel, 2) legal and law enforcement personnel, and 3) social services personnel.
- Reports from professional sources are *more likely* to be **substantiated**.
- Reports from professionals are more likely to result in a child entering foster care.

8

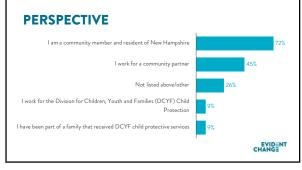
UNDERSTANDING THE CONTEXT OF MANDATED REPORTING

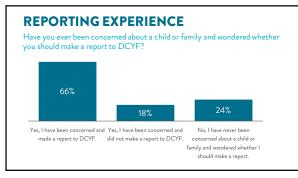
A decision to report can be complicated and make a large impact on a family. Research finds:

- Multiple factors impact the decision to report.
- People do not always report when they suspect.
- Mandated reporter training is the main intervention aimed at
- preparing reporters and addressing barriers to reporting.
- Most existing training models do not fully address barriers to reporting.

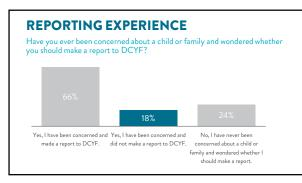













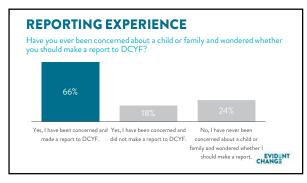





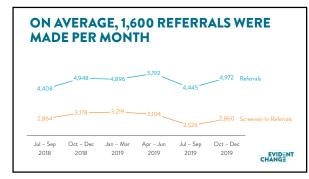






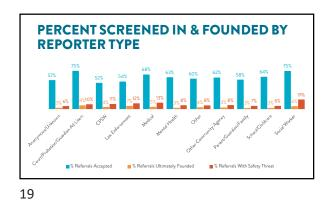




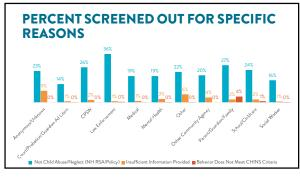














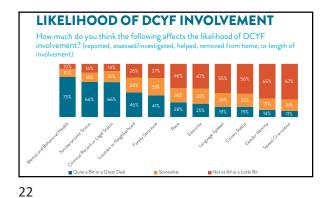





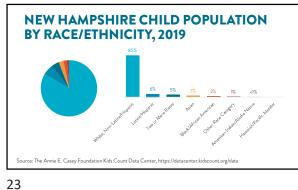


IMPACT OF HIGH NUMBER OF CALLS

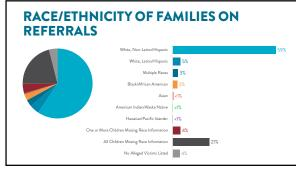
- Increased number of reports
- Median process time from call to supervisor approval was 70 hours in March 2018
- Steady staffing levels
- Delays in workers seeing children and assessing safety



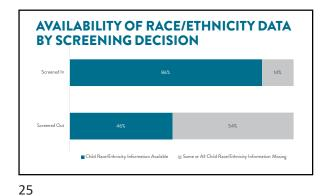








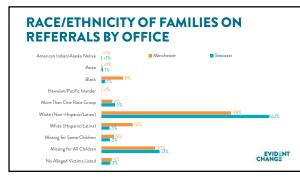





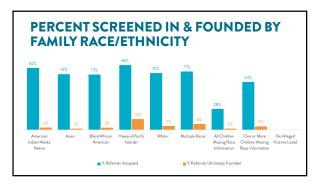


RACE/ETHNICITY OF FAMILIES ON REFERRALS BY SCREENING DECISION No Alleged Victims Listed Screened In Screened Out One or More Children Missing Race Information All Children Missing Race Information 40% Multiple Races White, Latinx/Hispanic White, Non-Latinx/Hispanic 72% Hawaiian/Pacific Islander Black/African American Asian 1% American Indian/Alaska Native

26

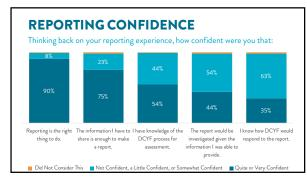




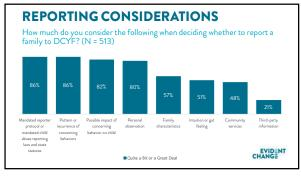





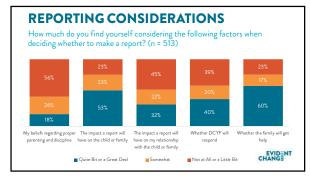


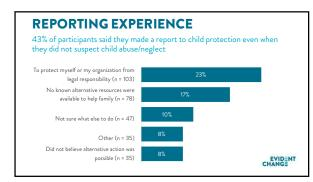




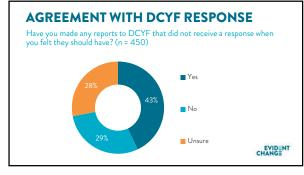











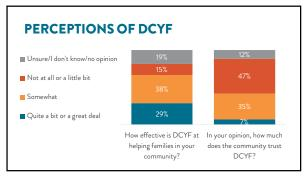








35

CONNECTING THE DOTS: DCYF AND THE COMMUNITY









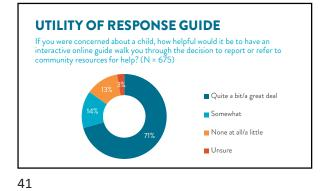




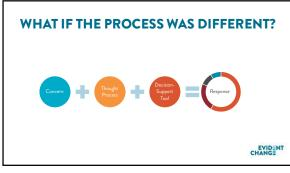














REFLECTIONS

How can I apply what I learned today to how I think about the reporting decision?

What parts of this project can I help support going forward?

What will I do differently to better support New Hampshire families?

